

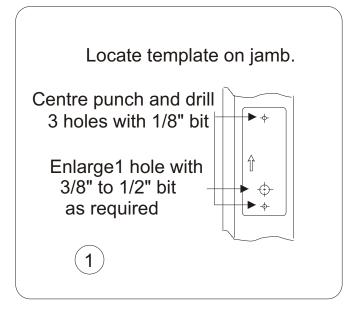
P.O. Box 40069 1131 Nairn Avenue Winnipeg, Manitoba Canada R2L 2G2 Phone: (800) 968-4323
Fax: (866) 870-4575
E-Mail: sales@doorcontrol.com

www.doorcontrol.com

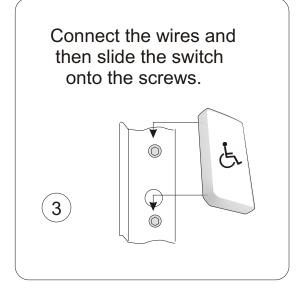
## INSTALLATION INSTRUCTIONS FOR

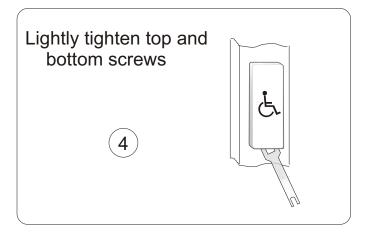
## EJS

## ALL ACTIVE ELECTRONIC JAMB MOUNT SWITCH



With 1/4" nut driver, drive in self tapping screws.
Use back of tightening tool as a stop. Then back off screws 1/3 of a turn.





We recommend leaving a tightening tool inside the door header for the next person that needs to remove the switch.